# Bond | Protect | Beautify

With our manual guns, automatic and robotic applicators, supplied by our wide range of pumps & machines for fluid handling, dosing, mixing & dispensing.

**SAMES KREMLIN** provides industrial solutions for production increase, quality improvement, material & cost savings.

We are designers and manufacturers of process equipment that is divided into 6 ranges:

Airspray: Since 1925, we have been an Airspray manufacturer bringing you the very best in finishing.

Airmix®: Creator of Airmix® Technology since 1975, we provide the perfect mix between quality and productivity.

**Airless:** We provide premium Airless Products for finishers with demanding applications.

**REXSON Dispense:** Pumping beyond possible, dispensing precisely.

**Electrostatic liquid:** expertise for high finishing quality & efficiency.

**Powder:** Powder coating solutions for the highest Productivity since 1960.

**FIND YOUR LOCAL CONTACT** 



www.sames-kremlin.com



**Apply your Skills** 



## **ACCUBELL 709 EVO ROBOTIC ROTARY ATOMIZER**





- Compact atomizer for all application
- Fast color change
- Low paint loss

Related Technologies

















Regulation



**Apply your Skills** 

www.sames-kremlin.com

## **ROBOTIC SPRAYER** FOR **WATER BASED PAINT** WITH INTERNAL ELECTRIC **CHARGE**

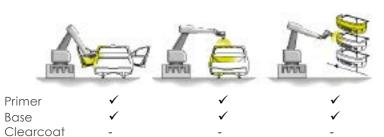
## **ACCUBELL 709 EVO**

## **ACCUBELL® 709 EVO** is a compact internal charge bell atomizer with a docking station fixed on the



## FIELD OF APPLICATION

Whichever the product, the operating modes may be:



**ACCUBELL®** system is improving again performances and efficiency to a class-leading level for water based paint application with internal charge.

#### **TECHNICAL DATA**

Weight

Spare atomizer, without cable or hose	14 kg	
Pneumatic supply	ACCUBELL 709 EVO	
Drive air consumption	10 NI/min.	
Magnetic turbine bearing air consumption	125 NI/min.	
Shaping air consumption	From 200 to 850 NI/min. <sup>(1)</sup>	
Turbine rotation air consumption	From 100 to 700 NI/min. <sup>(2)</sup>	
(1): with respect to air shroud and bell being used - (2): with respect to sprayed	flow and rotation speed	
Product supply	ACCUBELL 709 EVO	
Paint flow (depending on paint type)	50 to 800 cc/min. <sup>(3)</sup> maxi.	
Viscosity scale (for minimum results)	20 to 50 seconds FORD #4 Cup	

**ACCUBELL 709 EVO** 

Product supply	ACCUBELL 709 EVO	ACCUBELL 709 EVO	
Paint flow (depending on paint type)	50 to 800 cc/min. <sup>(3)</sup> maxi.		
Viscosity scale (for minimum results)	20 to 50 seconds FORD #4 Cup		
(3): with a product density < 1.1 gr/cm3 and/or of the combination bell and air	shroud being used		
Performances	HVT		
Rotation speed	15 to 85 000 rpm (upon diameter of bell cup used)		
Application speed	up to 1000 mm/sec		
Color change (head rinsing + bellcup)	ACCUBELL 709 EVO		
Paint consumption	12 cm³ for High runner colors - 17cm³ for Low runner colors		
Rinsing product consumption (4)	250 - 350 cm <sup>3</sup>		
Color change time (5)	9.5 sec. + 1 sec. for 166 cm <sup>3</sup>		
Total colorchange time (5)	14.5 sec. for 800 cm³ filled		
Refilling paint tank	ACCUBELL 709 EVO		
Paint loss	0 cc		
time	< 10 sec.		
High Voltage	UHT 157 w	UHT 157 i	
Voltage maxi.	90 kV	60 kV	
Current maxi.	200 μΑ	200 μΑ	

(4): standard cleaning cycle, depending on paint properties & solvent efficiency - (5): At 150 mPa.s for 250s-1

ATEX marking:

ACCUBELL 709 EVO: (€0080 **(** II 2 G

GNM 200(6): (€ 0080 🔂 II (2) GD (6): This control module allows piloting the UHT. It is a device that is part of the configuration of the certified equipment and that contributes to i good working. It has to be installed into a non explosive area.

## **CUSTOMER BENEFITS**

### **FAST COLOR CHANGE**

- Transfer filling station:
- compatible with every existing paint circulating supply.
- Color change block **outside the booth**.
- Fast color change.

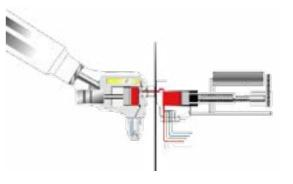
- High accurate paint flow rate +/- 1cc/min equals -2% consumption vs gear pump.
- Minimum paint loss:
- **Occ** for same color 12cc for different color
- During EVO painting, next color is filling the transfer tank:

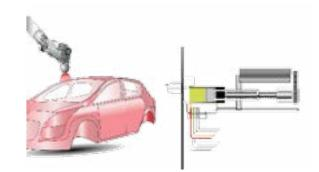
#### First phase:

a transfer tank, located in the docking station, fast fills with the exact amount of paint, into the tank of the atomizer.

#### Second phase:

the atomizer sprays, while the transfer tank is preparing the next colour.





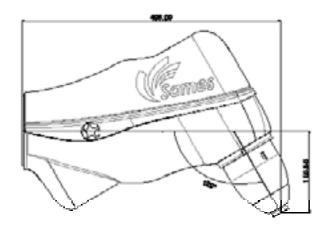
#### **FLEXIBILITY**

This solution improves waterborne applications:

- Compact design for every type of application
- The internal charge atomizer gives a strong pattern, compatible with any tip speed, up to 1,000 mm/s
- Available Gun version

- Available 2K version (contact SAMES)
- The internal charge bell repels the overspray, dramatically reducing contamination and the cleaning down
- Double circuit for additional SB paint

## **DIMENSIONS** (mm)







www.sames-kremlin.com